# Tear Sheet for Mortise set Model Malta on rose by KARCHER DESIGN





contact our US office Karcher Design USA Tukwila, Seattle +1 844 858 2033 order@karcher-design.com

# Malta

Finish: Satin stainless steel (71)

#### Malta on Rose, special door prep required







Malta-TER 25 Ø 2 1/16" x 7/16"

#### Features TER250 and TER25

- 3 piece rose
- concealed bolt-through fixing
- door range 1 1/2" (38 mm) 1 7/8" (48 mm) standard
- stainless steel faceplate
- Accurate UL Listed Mortise Lock
- available with UL-Latch
- rate of satin stainless steel 304
- hub 5/16" (8 mm)
- available finish: satin stainless steel

## Product code Mortise set square

TER25Q PRI 9139 71 TER25Q ENT 9167 71 TER25Q ENT 9169 71 UEZ1340 CC 71 UEZ1340 TT 71 UEZ1340 BAD 71

Accurate privacy without cylinder TER25Q STORE 9195 71 Accurate storeroom/nitelatch Accurate entrance set without cylinder TER25 ENT 9167 71 Accurate entrance set without cylinder TER25 ENT 9169 71 cylinder colar thumbturn privacy thumbturn

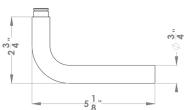
## round

TER25 PRI 9139 71 TER25 STORE 9195 71 UEZ1332 CC 71 UEZ1332 TT 71 UEZ1332 BAD 71

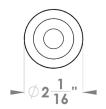
Accurate privacy without cylinder Accurate storeroom/nitelatch Accurate entrance set without cylinder Accurate entrance set without cylinder cylinder colar thumbturn privacy thumbturn

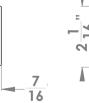
#### specification details

lever

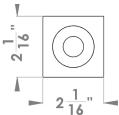


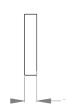
round rose





square rose





Please note: Karcher Design products are designed and measured in metric. Imperial measurements are close approximations to the actual metric dimensions