Tear Sheet for Mortise set Model Jersey on rose by KARCHER DESIGN





contact our US office Karcher Design USA Tukwila, Seattle +1 844 858 2033 order@karcher-design.com

Jersey

Finish: Satin stainless steel (71)

Jersey on Rose, special door prep required



Jersey-TER 19Q 2 1/16" x 2 1/16"



Jersey-TER 19 Ø 2 1/16" x 7/16"

Features TER190 and TER19

- 3 piece rose
- concealed bolt-through fixing
- door range 1 1/2" (38 mm) 1 7/8" (48 mm) standard
- stainless steel faceplate
- Accurate UL Listed Mortise Lock
- available with UL-Latch
- rate of satin stainless steel 304
- hub 5/16" (8 mm)
- available finish: satin stainless steel

Product code Mortise set square

TER19Q PRI 9139 71 TER19Q ENT 9169 71 UEZ1340 CC 71

TER19Q ENT 9167 71 UEZ1340 TT 71 UEZ1340 BAD 71 privacy thumbturn

Accurate privacy without cylinder TER19Q STORE 9195 71 Accurate storeroom/nitelatch Accurate entrance set without cylinder TER19 ENT 9167 71 Accurate entrance set without cylinder TER19 ENT 9169 71 cylinder colar thumbturn

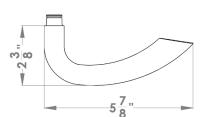
round

TER19 PRI 9139 71 TER19 STORE 9195 71 UEZ1332 CC 71 UEZ1332 TT 71 UEZ1332 BAD 71

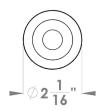
Accurate privacy without cylinder Accurate storeroom/nitelatch Accurate entrance set without cylinder Accurate entrance set without cylinder cylinder colar thumbturn privacy thumbturn

specification details

lever

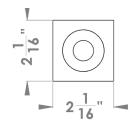


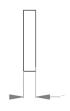
round rose



16

square rose





Please note: Karcher Design products are designed and measured in metric. Imperial measurements are close approximations to the actual metric dimensions